


Southern Moreton **Bay Islands**

Demographic snapshot 2021 Census

How has Southern Moreton Bay Islands changed since the last Census (2016)

Population and age Breakdown



Southern Moreton Bay Islands (which includes Coochiemudlo) had a population of 8,481 in 2021, which is a 23% increase compared to the previous Census Period population of 6909. This represents an average annual growth rate of 3.8% over the period of five years, which is more than three times of Redland city's annual growth rate. The islands recorded more elderly demographic characteristics with a median age of 61, significantly higher than Redland City's median age of 43. The islands have an ageing profile, with the people aged 65 and over has grown from 34% in 2016 to almost 40% in 2021.

AG	E BREAKDO	WN
2016	AGE	2021
11.00%	0-14	8.10%
54.80%	15-64	52.30%
34.10%	65+	39.60%

Who is a typical Southern Moreton Bay Islands resident*



Aged 61 vears old



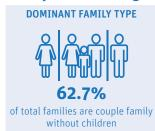


Married and lives as a couple family without children



Lives in 3 bedroom house with 1 motor vehicle/s

Family and dwelling





Couple family without children (63%) was the dominant family type in the islands. While the dominant household type in the islands were family households (54%), a significant proportion (41%) were lone person housheholds.

Characteristics

	<mark>/ OF BIRTH OUTSII</mark> TRALIA (ABS 2021)
6.9%	New Zealand
6.9%	England
0.9%	Germany
0.9%	Philippines
0.8%	Scotland



Majority of residents were born in Australia (66%), and 4.3% of residents identified as Aboriginal and/or Torres Strait Islander. Almost half of island residents (47%) reported having one or more long term health conditions. More than one thousand residents (1,140) reported requiring assistance with core activities due to a disability. More than half (51%) of residents who reported needing assistance were older people (65+).

HOUSEHOLD COMPOSITION 2021 Change 56.00% 53.50% **Single** or 37.80% 40.80% lone person 6.20% 5.70%

MEDIANS			
	2016	2021	Change
Rent (weekly)	\$240	\$260	A
Mortgage (monthly)	\$975	\$904	•
House income (weekly)	\$707	\$761	A

LONG TERM HEALTH COMPITIO	
LONG-TERM HEALTH CONDITION	ıN

20.2%	Arthritis
16.6%	Mental health
14.4%	Other long-term
10.4%	Asthma
9.2%	Heart disease

CORE ACTIVITY NEED FOR ASSISTANCE BY AGE		
AGE	NO.	%
0-14	63	5.5
15-24	35	3.1
25-44	87	7.6
45-64	369	32.4
65+	580	50.9

^{*}Data largely based on mode. Mode is the value that appears most frequently in a given set of data. For more information visit https://profile.id.com.au/redland















262

211


29.7%


13.4%

Southern Moreton Bay Islands

Employment Snapshot 2021 Census

THE LABOUR FORCE






Southern Moreton Bay Islands' labour force increased from 1,987 in 2016 to 2,421 in 2021 and the participation rate declined by 1.2%. While the unemployment rate declined from 16.3% to 13.5% between the two Census periods, the proportion of Southern Moreton Bay Islands residents working full time declined by 2%.

EMPLOYME People who reported being in the la		ears and over
	2016	2021
Worked full-time	36.8%	34.8%
Worked part-time	39.8%	39.5%
□ W W W W W W W W W W	16.3%	13.5%

UNPAID WORK AND EDUCATION

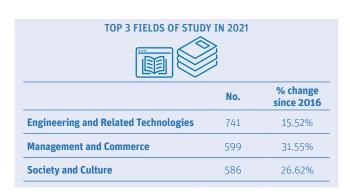




EDUCATION ATTAINMENT 2016 2021 **Bachelor Degree and above** 19.6% 19.5% **Advance Diploma and Diploma level** 15.3% 16.1% **Vocational/Trades (Certificate I-IV)** 38.8% 38.6%

Unpaid care is an important contributor to economic and community well-being. In Southern Moreton Bay Islands, the percentage of residents aged 15 and over providing disability assistance rose from 15.4% to 16.8%, while volunteers declined by 2.6%.

Health Care and Social Assistance remained the top employing industry, followed by Construction and Retail Trade. The COVID-19 pandemic and the acceptance of flexible work arrangements resulted in a 9.5% increase in people working from home.



TYPE OF JOBS AND TRAVEL TO WORK



Construction

Retail Trade



METHOD OF TRAVEL TO WORK			
	No.	% change since 2016	
Car	1,169	24.6%	
Public Transport	639	19.6%	
Worked from home	377	9.5%	











