

North Stradbroke **Island**

Demographic snapshot 2021 Census

How has North Stradbroke Island changed since the last Census (2016)

Population and age Breakdown





North Stradbroke Island (NSI) had a population of 2,156 in 2021. The island had an older demographic with a median age of 52, higher than than Redland City's median age of 43. Almost 1 in 3 residents (or 29%) were in the 65 and over age cohort.

AGE BREAKDOWN 2016 AGE 2021 16.40% 14.50% 0-14 59.60% 56.10% 15-64 24.00% 29.40% 65+

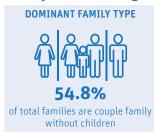
Who is a typical North Stradbroke Island resident*



vears old



Family and dwelling





Couple family without children (55%) was the dominant family type in NSI. While the dominant household type were family households (63%), at least 1 in 3 households were lone person housheholds.

Married and lives as a couple family without children



Lives in 3 bedroom house with 1 motor vehicle/s

Characteristics

OF AUSTRALIA (ABS 2021)		
3.9%	England	
1.6%	New Zealand	
1.1%	USA	
0.9%	South Africa	
0.5%	Thailand	



A large proportion of residents were born in Australia (75%), with 347 residents identify as Aboriginal and/or Torres Strait Islander. At least 1 in 3 residents (33%) reported having one or more long term health conditions. More than a hundred (121) residents reported requiring assistance with core activities due to a disability. More than half (53%) of those requiring assistance were older people (65+).

HOUSEHOLD COMPOSITION			
	2016	2021	Change
Family	65.20%	63.40%	•
Single or lone person		32.90%	A
Group	3.00%	3.70%	A

MEDIANS			
	2016	2021	Change
Rent (weekly)	\$255	\$300	A
Mortgage (monthly)	\$1733	\$1733	NC
House income (weekly)	\$1013	\$1147	A

LONG-TERM HEALTH CONDITION

11%	Arthritis
9.1%	Mental health
8%	Asthma
7.9%	Other long-term
6.2%	Heart disease

	ACTIVITY SSISTANC	Y NEED FOR E by age
AGE	NO.	%
0-14	16	13.2
15-24	3	2.5
25-44	7	5.8
45-64	28	23.1
65+	64	52.9

^{*}Data largely based on mode. Mode is the value that appears most frequently in a given set of data. For more information visit https://profile.id.com.au/redland


















North Stradbroke Island

Employment Snapshot 2021 Census

THE LABOUR FORCE



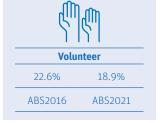


North Stradbroke Island's labour force decreased from 894 in 2016 to 893 in 2021 and the participation rate declined by 2.3%. While the unemployment rate declined from 7.0% to 3.1% between the two Census periods, the proportion of North Stradbroke Island residents working full time declined by 7.9%.

EMPLOYMENT STATUS People who reported being in the labour force, aged 15 years and over		
	2016	2021
Worked full-time	50.2%	42.3%
Worked part-time	37.1%	40%
Unemployed	7%	3.1%

UNPAID WORK AND EDUCATION

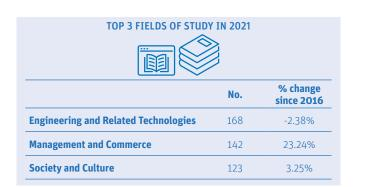




EDUCATION ATTAINMENT 2016 2021 **Bachelor Degree and above** 22% 29.9% **Advance Diploma and Diploma level** 15.4% 13.2% **Vocational/Trades (Certificate I-IV)** 35.6% 34.3%

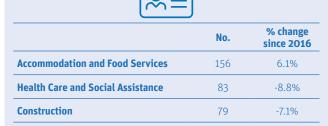
Unpaid care is an important contributor to economic and community wellbeing. In North Stradbroke Island, the percentage of residents aged 15 and over providing disability assistance remained steady, while volunteers declined by 3.7%.

Accommodation and Food Services remained the top employing industry, followed by Health Care and Social Assistance and Construction. The COVID-19 pandemic and the acceptance of flexible work arrangements resulted in a 8.2% increase in people working from home.



TYPE OF JOBS AND TRAVEL TO WORK







METHOD OF TRAVEL TO WORK		
	No.	% change since 2016
Car Car	464	1.2%
Public Transport	74	5%
Worked from home	145	8.2%







